Subsea Hydraulic Ball Valves

Features

- O Working pressure up to 20,000 psig (1379 bar)
- Maximum external pressure: 6,000 psig (414 bar)
- O Hydraulic supply pressure: 3,000 psig (207 bar)
- O Working temperature: 0 to 200°F (-17.8 to 93°C)
- High tensile 316 stainless steel or S17400 stainless steel for valve body and S17400 for hydraulic actuator
- O Fluorocarbon FKM O-ring and PEEK seal provide excellent resistance against chemicals, heat and abrasion
- Three types of hydraulic actuators (YC, YO, YXTD) available
- O Maximum water depth: 13,800 ft. (4200 m)







Subsea Hydraulic Ball Valves (3-Way)

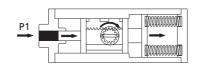
Working Principle

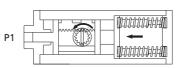
2-way (90° on-off)

YC: Hydraulic to open, single acting with spring return (Normally Closed)

Hydraulic pressure applied to port P1 forces the piston to move towards right and compress the spring, causing a clockwise rotation by 90 degrees. The valve fully opens.

Following loss of hydraulic pressure on port P1, the compressed spring forces the piston to move towards left, causing a counterclockwise rotation by 90 degrees. The valve closes.





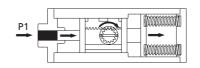


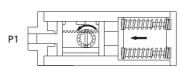


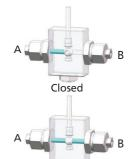
YO: Hydraulic to closed, single acting with spring return (Normally Open)

Hydraulic pressure applied to port P1 forces the piston to move towards right and compress the spring, causing a clockwise rotation by 90 degrees. The valve closes.

Following loss of hydraulic pressure on port P1, the compressed spring forces the piston to move towards left, causing a counterclockwise rotation by 90 degrees. The valve fully opens.







Open



Right Open

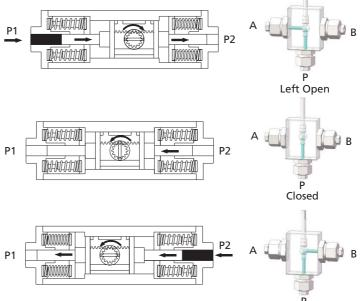
3-way (180° switching)

YXTD: 180° Normally Closed, double acting with spring return

Hydraulic pressure applied to port P1 forces the piston to move towards right and compress the spring, causing a clockwise rotation by 90 degrees. The flow is allowed from bottom inlet port P to outlet A.

Following loss of hydraulic pressure on port P1, the compressed spring forces the piston to move towards left, causing a counterclockwise rotation

Hydraulic pressure applied to port P2 forces the piston to move towards left and compress the spring, causing a counterclockwise rotation by 90 degrees. The flow is allowed from bottom inlet port P to outlet B.



Ordering Number Description

MF4 1/4" Female Medium Pressure

MF9 9/16" Female Medium Pressure

MF12 3/4" Female Medium Pressure

1/4" Female High Pressure 3/8" Female High Pressure

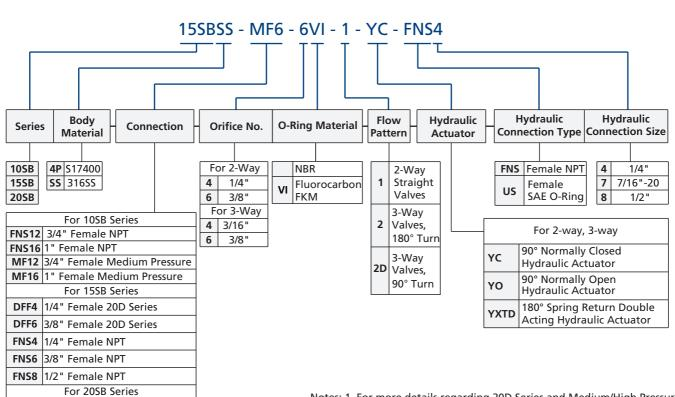
MF6

HF4

HF6

3/8" Female Medium Pressure

by 90 degrees. The valve closes.



Notes: 1. For more details regarding 20D Series and Medium/High Pressure connections, please see **Connection Information** on A-02.

"Ordering Number Description" is a reference to understand the combination rules of FITOK product part number. Not all combinations are available.

